



_ADY.5



ROAD BARRIERS

control unit with integrated receiver built-in battery charger external release

for passages up to 5 m

BENINCA



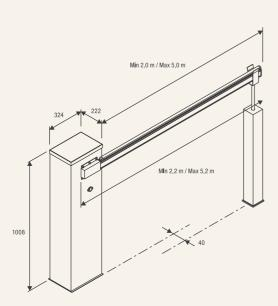
24 Vdc | intensive use

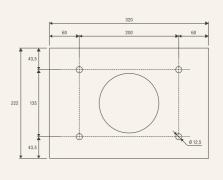
- 24 VDC electromechanical barrier for intensive use with control unit with integrated receiver, battery charger and extended range switching power supply from 100 to 250 VAC, 50/60 Hz
- Easy installation and possibility of quick connection for operation of opposed barriers, thanks to the SIS accessory board
- Reduced energy use on stand-by
- Possibility to install FTC.S photocells using concealed system so that they are perfectly integrated
- Simple, fast and reliable boom balancing system
- Adjustable slow-downs
- Available also in the stainless steel version, LADY.5I

Foundation plate not included










VE.PS





LADY.P5

5.2 m white painted aluminium arm.



LADY.A5

Aluminium arm measuring 5.2 m, with cap. Dimensions 60x38 mm.



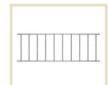
VE.PS

Foundation plate with coach screws.



VE.AM

Mobile support for arms.



VE.RAST

Aluminium rack L= 2 m. H= 60 cm



VE.AF

Painted fixed support.



VE.AFI

Stainless steel fixed support.



LADY.COL

Support for the installation of a second pair of photocell.



LADY.SN

Articulated joint set for LADY.P5 (rubber profiles must be removed). It compromises the use of any other accessory.



LADY.L

Flashing light set for LADY.P.



VE.CS

Traffic-light control unit for LED.TL.



LED.TL

2 light 230 Vac LED traffic light.



SIS

Quick connection electronic board that allows synchronised movement of 2 automation devices (opposed barriers). One board for each motor is necessary.



DA.2S

Electronic board that allows synchronised movement of 2 automation devices (opposed barriers).



VE.KM1HN

Single channel loop detector.



VE.KM2HN

Two channels loop detector.



FTC.S

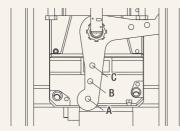
24 Vac/dc surface mounting photocell. It is possible to synchronise up to 4 pairs of photocells.



VE.CAT500

Set of 20 adhesive refractor strips.

AUTOMATISMI BENINCÀ SpA • Via del Capitello, 45 • 36066 Sandrigo (VI) ITALY • T +39 0444 751030 • sales@beninca.com



ACCESSORIES FOR USE	BAR LENGTH (m)			
ACCESSORIES FOR USE	3.7	4.2	4.7	5.2
No accessories			С	С
LADY.P (only upper)		С	В	В
LADY.P (upper and lower)	С	С	В	В
VE.RAST	С	В	В	Α
LADY.P (only upper) + VE.RAST	С	В	Α	Α
LADY.P (only upper) + VE.AM	С	С	В	В
LADY.P (upper and lower) + VE.AM	С	В	В	Α
LADY.P (only upper) + VE.RAST + VE.AM	В	В	А	А
SC.RES	С	В	В	Α
LADY.P (only upper) + SC.RES	С	В	А	Α
SC.RES + VE.AM	В	В	А	Α
LADY.P (only upper) + SC.RES + VE.AM	В	В	А	Α
VF.RAST + VF.AM	В	В	A	Α

The installation of the VE.RAST interferes with the use of the SC.RES and vice versa. The installation of the LADY.L lights kit does not influence the balancing of the bar.

TECHNICAL DATA	LADY.5
Power supply	100 ÷ 250 Vac (50-60Hz)
Motor supply	24 Vdc
Max absorbed current	1.6 A
Power consumption in stand-by	40 mA
Torque	205 Nm
Opening time	3.5" ÷ 6"
Outy cycle	intensive use
Protection level	IP44
Operating temperature	-20°C /+50°C
Veight	50.8 kg
tems no. per pallet	9